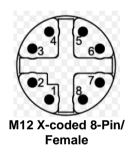
Connectors

Connector	Description	
CN1	The connection between the MB & I/O Module	
LAN1~4	The M12 connector for LAN signals.	
ACT LED	Orange blinks when the corresponding LAN is active.	

M12 LAN pinout

The M12 8-pin LAN connector is an X-coded type and able to support 10/100/1000 Mbps.

Pin	10/100 Mbps	1000 Mbps
1	TX +	MDI 0+
2	TX -	MDI 0-
3	RX+	MDI 1+
4	RX -	MDI 1-
5		MDI 3+
6		MDI 3-
7		MDI 2 -
8		MDI 2+



94177706000E

Version A1 March 2019 Printed in Taiwan

©Copyright 2019 Axiomtek Co., Ltd.

NOTE: The pin definition of the M12 8-pin LAN connector may vary with other devices

VAM706 Quick Installation Guide

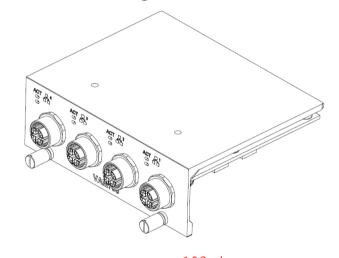
Checklist

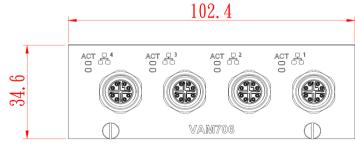
√ VAM706 module x1

✓ Quick Installation Guide x1

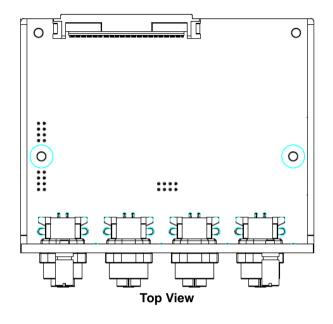
Note: Please contact your local distributor of Axiomtek if any item is damaged or missing. DO NOT apply power to the board if any component is damaged.

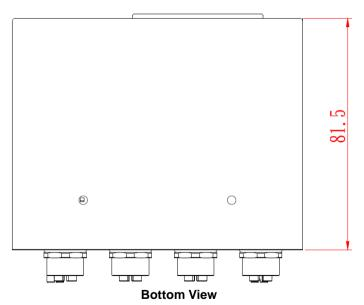
Dimensions and Fixing Holes





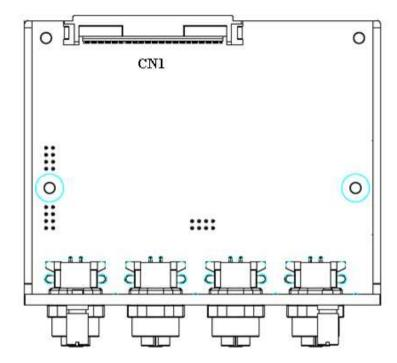
94177706000E ©Copyright 2019 Axiomtek Co., Ltd. Version A1 March 2019 Printed in Taiwan

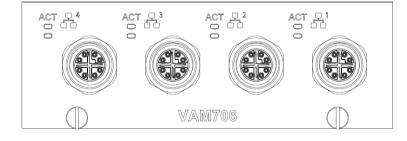




94177706000E ©Copyright 2019 Axiomtek Co., Ltd. Version A1 March 2019 Printed in Taiwan

Board Layout & I/O Print Screen





3